Most people have items that they can enter as exhibits in the County Fair?

Did you know that you can win prize money for entering those exhibits, and there is no cost to enter exhibits?



Exhibits are one of the things that make Fairs different than Festivals.

This book is filled with different items that can be entered in the Florence County Fair. Our goal is to get as many exhibits as possible from people throughout Florence County, but there are some Special Contests that can be entered by people even if they are outside of Florence County.

If you are unsure how to enter, we are more than happy to help you with it!

How to Enter Exhibits:

♦ Registration is FREE.

- ♦ Registration Dates: If you have questions, you can call the fair at 906-282-9153 or email florencecountyfair@hotmail.com
 - ◆ Pre-Registration is until August 9.
 - Entries will be accepted after August 9, but it is requested that after August 9, you email your entries or bring your entry form with you to the fair on August 21. All items must be registered and brought to the fair by August 21.
- Please note: It is easier and quicker for you to preregister all of the items you think you might be bringing and then cancel those items that weren't ready when you drop off your items.
- Those pre-registered will have their entry tags printed and waiting for them when they come to drop off their exhibits.
- Pre-registered exhibitors may still add or remove items from their registration form when they bring their items to the fair.
- Please schedule a time to drop off your items on August 21. Due to current social distancing guidelines, only 2-3 exhibitors will be allowed in the building to drop off items at one time. You will need to sign-up for a drop-off time between noon and 6 p.m. on Wednesday, August 21. If you preregister, you can indicate your time preference on the form. If you do not preregister, you will need to call or e-mail to setup an appointment to drop off your items.

Mail to: Jessica Klumpp, Executive Director OR E-mail to: florencecountyfair@hotmail.com

P.O. Box 704

Florence, WI 54121

- Exhibits cannot be released before 4:00 p.m. on Sunday. Exhibits may be picked up between 4 and 6 p.m. on Sunday, August 25. You will be able to sign-up for a pick-up time when you drop off your exhibits. If this day and time does not work for pick-ing up exhibits, please let us know when you bring your exhibits on Wednesday.
- There is a registration form on page 2. You may make copies or write on a blank sheet of paper. The same entry form can be used for kids (youth class), adults (open class) and special contest entries. Each individual must have their own form.

2024 Special Exhibit Contests (Open to all ages inside and outside of Florence County)

Blue Ribbon Artist Contest*, Blue Ribbon Apple Pie Contest^, Chocolate Chip Cookie Championship^, Coloring Contest*, Loop It—Loop Yarn Contest*, Recycling Art Contest*, Taylor Swift Inspired "Swiftie" Contest*, Trail Cam Contest (no age group this contest only)

- These Special Exhibit Contests are open to Florence County Residents as well as those outside of Florence County. These
 are different than traditional exhibits entered in the fair. There are no charges for entering these contests. No preregistration
 is required.
- Only one entry per exhibitor per category. The item must be the sole and original work of the exhibitor. Each exhibitor may
 enter one of each of the coloring contests. Only entries that have not been previously entered into these contests will be permitted.
- All Local Rules and Regulations apply to Special Contests unless specifically noted.
- Age Groups and Prize Money are different:

Contests Marked with a * will be awarded prizes with 5 age groups based on the age group/skill level as follows:

Age Group C	5-6 years old	1st—\$1.50; 2nd—\$1.00; 3rd—\$0.50			
Age Group X	7-8 years old	1st—\$3.00; 2nd—\$2.00; 3rd—\$1.00			
Age Group Y	9-12 years old	1st—\$4.00; 2nd—\$2.00; 3rd—\$1.00			
Age Group Z	13-17 years old	1st—\$5.00; 2nd—\$2.50; 3rd—\$1.00			
Age Group O	18 years & older	1st—\$7.00; 2nd—\$3.50; 3rd—\$2.00			
Contests Marked with a ^ 2 age groups based on the age group/skill level as follows:					

Youth	Ages 17 & under	1st—\$10.00; 2nd—\$5.00; 3rd—\$2.50
Adults	18 years & older	1st—\$15.00; 2nd—\$10.00; 3rd—\$5.00
Trail Cam Contest	(no age group)	1st Place—\$10.00; 2nd—\$5.00; 3rd—\$2.50

Florence County Fair Local Regulations for Youth Class 2024:

- I. All Florence County residents are eligible to exhibit at the Fair. All Florence County residents over the age of 18 may enter in Open Class. All Florence County youth, may enter Youth Class exhibits in the fair. Youth Class is defined as:
 - Children under the age of 5, can only enter exhibits listed in Department 17a.
 - Children ages 5-6 may only enter exhibits listed in Department 17 Classes B through H.
 - Any child having completed first grade, through grade 12, may enter the rest of the exhibits Departments 1-16 and 18-34.
- 2. Additional entry forms are available online at www.florencecountyfair.com.
- 3. Items should be made with a good clean wholesome nature—no vulgar or suggestive decorations will be allowed.
- 4. All exhibits shall remain on display for the duration of the fair.
- 5. Exhibit release is 4:00 p.m. Sunday. Removal of any or all exhibits before 4:00 p.m. Sunday will result in forfeiture of all premiums, as per Wisconsin State Regulations.
- 6. All exhibits at the fairgrounds are under the supervision of the Florence County Agricultural Society. Reasonable care will be taken to protect against loss, injury, or damage to exhibits; however, the exhibitor exhibits at his/her own risk.
- 7. Exhibits must be the work/craftsmanship of the exhibitor. Only exhibits not shown previously at the Florence County Fair may be entered this year. If an exhibit has won a premium at a different Wisconsin Fair, you will need to indicate that by the specific entry on your entry form.
- 8. Youth Class Exhibits are judged under the Danish Judging System and Special Contest Exhibits are judged under the Single Placing System.
- 9. State-registered judges are carefully selected: exhibitors agree to abide by the judges' decisions.
- 10. An exhibitor may enter only one item in each lot.
- 11. Violation of any Florence County Fair regulation shall result in forfeiture of premiums, and may result in being excluded from further competition.
- 12. Further rules and requirements may be found under each department. Although these local regulations are only listed on this page, they apply to all of the Youth Class Exhibits.
- 13. There are additional rules and regulations for the Special Contest Exhibits, which can be found at the back of this book.

Florence County Fair Local Regulations for Open Class 2024:

- All Florence County residents are eligible to exhibit at the Fair. All Florence County residents over the age of 18 may enter in Open Class. All Florence County youth, may enter Youth Class exhibits in the fair. See Youth Class portion of the fair book for information on ages, categories, etc.
- 2. Additional entry forms are available online at www.florencecountyfair.com.
- 3. Items should be made with a good clean wholesome nature—no vulgar or suggestive decorations will be allowed.
- 4. All exhibits shall remain on display for the duration of the fair.
- 5. Exhibit release is 4:00 p.m. Sunday. Removal of any or all exhibits before 4:00 p.m. Sunday will result in forfeiture of all premiums, as per Wisconsin State Regulations.
- 6. All exhibits at the fairgrounds are under the supervision of the Florence County Agricultural Society. Reasonable care will be taken to protect against loss, injury, or damage to exhibits; however, the exhibitor exhibits at his/her own risk.
- 7. Exhibits must be the work/craftsmanship of the exhibitor. Only exhibits not shown previously at the Florence County Fair may be entered this year. If an exhibit has won a premium at a different Wisconsin Fair, you will need to indicate that by the specific entry on your entry form.
- 8. Open Class Exhibits are judged under the Single Placing System.
- 9. State-registered judges are carefully selected: exhibitors agree to abide by the judges' decisions.
- 10. An exhibitor may enter only one item in each lot.
- 11. Violation of any Florence County Fair regulation shall result in forfeiture of premiums, and may result in being excluded from further competition.
- 12. Further rules and requirements may be found under each department. Although these local regulations are only listed on this page, they apply to all of the Open Class Exhibits.
- 13. There are additional rules and regulations for the Special Contest Exhibits, which can be found in the back of this book.

						-			Entry				Exhib	itor #:	
>	waiting for th their registration	istration is FREE. Pre-Registration is until August 9. Those pre-registered will have their entry tags printed and ing for them when they come to drop off their exhibits. Pre-registered exhibitors may still add or remove items from r registration form when they bring their items to the fair. Entries will be accepted after August 9, but it is requested that after August ail your entries or bring your entry form with you to the fair on August 21.						ugust 9, you							
>	All items must be registered between noon and 6 p.m. on Wedn exhibits. Please circle below when you would like to bring your is so you may be contacted to switch time slots if your preferred times and the statement of the state							lease note	e that time	me slots will be filled on a first					
	12:00	12:15	12:30	12:45	1:00	1:15	1:30	1:45	2:00	2:15	2:30	2:45	3:00	3:15	
	3:30	3:45	4:00	4:15	4:30	4:45	5:00	5:15	5:30	5:45	6:00				
Na	ame:										e <i>Check</i> outh Cla		er 5 ye	ars) E	
Ad	ldress:								_	□ Yo	outh Cla	ss (age	s 5-6) .	C	
-						_ Zip	D:			□ Yo	outh Cla	ss (age	s 7-8) .	Х	
Ph	ione:									□ Yo	outh Cla	ss (age	s 9-12)	Y	
E-	mail:									□ Yo	outh Cla	ss (age	s 13-17	′) Z	
То	wnship of I	Reside	nce:								oen Cla se Chec		\$ 18 &	up)O	
	ave exhibit m intereste						□ No fair! □	Yes	🗆 No	🗆 Flo	orence	County I County I			
	Dept.		Class	5	Lot		Desc	ription							
22															
	-		-				-								
	12		1		1		2								
	-		32		32		3								
	<u></u>		<u>e</u>		2 <u></u>	125	<u>.</u>								
	82		8	<u>- 1</u> 2	82	100	<u>81</u>								
	80		8		8		0								
	5	-	55	- 202	5	12	55								
	3				3	-	30								
	13		2		20		2								
	2		23		23		23								
	38		. 3		3 3		. 3 .								
	3		10) <u>-</u>		100								
	-		2 <u></u>	<u></u>	<u>~</u>		2 <u></u>								
	<u>80</u>		8 <u>0</u>		8 <u>8</u>		<u>80</u>								
	80		8		88	-	85								
	0	- 202	5	- 1. X.	<u>.</u>	-	5								
	5	-62	55	1.5	55	1.5	55-								

Office Use Only:

DEPARTMENT 17a: EARLY CHILDHOOD EXHIBITORS

Kids under the age of 5

- All State of Wisconsin and Florence County Fair rules apply. Both sets of rules are located on pages 4-5. In addition the following rules will also be enforced for the Early Childhood Exhibits only.
- 2.) Open to children under 5, who are not yet old enough to exhibit in any other categories in the Florence County Fair.
- 3.) Judging will be done with Danish placing. Ribbons will be awarded.
- 4.) All work must be done by the child.
- 5.) All drawings should be done on regular size paper 8 1/2" x 11"
- 6.) Only one entry per lot/one of each type can be submitted.
- 7.) No premiums will be paid out. Exhibitors will receive a coupon for a treat from Lydia's Fair Kitchen

CLASS A — EARLY CHILDHOOD EXHIBITORS

- 17 .. A .. 1 Drawing of myself
- $17 \mathrel{.\,.} A \mathrel{.\,.} 2 \mathrel{.\,.} Drawing of my house$
- 17 A.. 3..... Drawing of my family

DEPARTMENT 17: CLOVERBUDS

Kids ages 5 & 6

- All State of Wisconsin and Florence County Fair rules apply. Both sets of rules are located on page 3 of this book. In addition the following rules will also be enforced for the Cloverbud Exhibits only:
- Open to members enrolled in Cloverbuds, and those students in grades K-2 (ages 5-6) who participate in similar projects.
- 3.) Judging will be done with Danish placing.
- 4.) All work should be done by the member but may be assisted by parent or leader.
- 5.) Poster size is to be 14" by 22".
- 6.) Only one entry per lot/one of each type can be submitted.
- 7.) Premiums will be awarded at \$1.50 per exhibit

CLASS B — ANIMAL SCIENCE

- 17 .. B .. 1 Bird Feeder or Bird House
- 17...B...2..... Poster of any type of pet
- CLASS C EXPRESSIVE ARTS
- 17 .. C .. 1 Drawing
- 17...C..2..... Photo display of 4 pictures on poster board with captions
- CLASS D EXPLORING THE HOME

17 .. D .. 1 Written menu for a day

17 .. D .. 2 A tray of baked Goods-3 of the same item

CLASS E — BUILDING & FIXING

- 17 .. E .. 1 Paper Airplane
- 17 .. E .. 2 Toy made from kit

CLASS F - NATURAL RESOURCES

- 17 .. F .. 1 Collection of 3 leaves on poster board identified
- 17 .. F .. 2..... Craft made from recycled materials

CLASS G - PERSONAL GROWTH AND DEVELOPMENT

- 17 .. G.. 1 Family portrait drawn
- 17 .. G.. 2 Poster of what I want to be when I grow up
- $\mathsf{CLASS}\:\mathsf{H}-\mathsf{PLANT}\:\mathsf{AND}\:\mathsf{SOIL}\:\mathsf{SCIENCE}$
- 17 .. H .. 1 Plant grown from seed
- $17\,..\,H\,..\,2....$ Garden exhibit; 3 items of one variety you have cared for on a paper plate (i.e. 3 beans, 3 potatoes, etc.)

YOUTH CLASS—Traditional Exhibits

- All Florence County youth, may enter exhibits in the fair. Youth class is defined as: any child having completed first grade, through grade 12, may enter the rest of the exhibits listed as Youth Class: Departments 1-16 and 18-34.
- ♦ Registration is FREE. If you have questions, you can call the fair at 906-282-9153.
- ♦ See page 4 of this book for information on how to enter exhibits.

DEPARTMENT 14: SOIL SCIENCES

- ◆ Cabbages are to have outer leaves left on, but trimmed
- Display trays will be available at exhibit registration
- ◆ For any other variety categories, variety must be identified
- ♦ For preparing exhibits refer to Publication A3306 Exhibiting and Judging Vegetables, and it can be found online at http:// learningstore.uwex.edu/assets/pdfs/a3306.pdf
- Must be free of insects and disease
- No vegetables hazardous to human consumption allowed
- Onions are to be cleaned, but not peeled back
- Potatoes are to be cleaned but not washed
- Premiums for Garden Crops, Herbs, and Plums and Other Fruits: 1st: \$2.50; 2nd: \$2.25; 3rd: \$2.00; 4th: \$1.75
- ♦ Premiums for Potatoes, Apples & Garden Projects: 1st: \$3.00; 2nd: \$2.75; 3rd: \$2.50; 4th: \$2.25

CLASS A — GARDEN CROPS

CLASS A —	GARDEN CROPS
	Beans, green (12 pods)
14A2	Beans, purple (12 pods)
14A3	Beans, yellow (12 pods)
	Beets (4 roots)
	Broccoli (1 stalk)
	Brussel sprouts (5 sprouts)
	Cabbage, green (1)
	Cabbage, red (1)
	Carrots, long (4)
	Carrots, short (4)
	Cauliflower (1 head)
	Cucumbers, pickling (4)
	Cucumbers, slicing (2)
14A14.	
	Kohlrabi (2)
	Lettuce, head (1)
	Lettuce, leaf (1 bunch)
	Muskmelon (1)
	Onions, green (4 peeled)
	Onions, red (2 unpeeled)
	Onions, white mat (2 unpeeled)
	Onions, yellow (2 unpeeled)
	Peas, edible pod, (8)
	Peas, shelling, (8)
	Peppers, any other (2)
	Peppers, green (2)
	Peppers, red (2)
14A28 .	Popcorn, (2 ears)
14A29 .	Pumpkin, mini (2)
14A30 .	Pumpkin, pie (1)
14A31 .	Pumpkin, stock (1)
14A32 .	Radishes (4)
	Spinach (1 bunch)
	Squash, summer (1)
	Squash, winter (1)
	Squash, zucchini (1)
	Sunflower (best 2 heads w/stalk)
	Sweet corn (2 ears husked)
	Swiss Chard (3 stalks)
	Tomatoes, cherry (5)
	Tomatoes, green (3)
	Tomatoes, red (3)
14 A 43 .	
	Watermelon (1)
	Any other garden crop not listed, identified
	Container Garden (3 or mare var.)
CLASS B —	
14B1	

14 .. B .. 2 Russet (4)

- 14 .. B .. 3..... White (4)
- 14...B...4..... Any other potato not listed, identified (4)

CLASS C — APPLES

- 14 .. C .. 1.... Cortland (4)
- 14...C..2..... Delicious (4)
- 14..C..3.....Duchess (4)
- 14 .. C .. 4 Greening (4)
- 14 .. C .. 5..... McIntosh (4)
- 14...C...6..... Wealthy (4)

14 .. C .. 7 Wolf River (4)

- 14...C...8.....Yellow transparent (4)
- 14...C..9..... Any other stndrd apple vrty not listed, identified (4)
- 14...C...10... Any crab apple variety not listed, identified(4)

CLASS D — GARDEN PROJECT

14 .. D .. 1..... Garden Project 1

Box must have 4 of the following: tomatoes, 3; cabbage, 1; spinach, 1 bunch; swiss chard, 3 stalks; carrots, 3; beans 12 pods; sweet corn, 3 husked ears; cucumbers, pickling, 4 or slicing, 3.

14 .. D .. 2..... Garden Project 2

Box must have 5 of the following: tomatoes, 3; cabbage, 1; spinach, 1 bunch; swiss chard, 3 stalks; carrots, 3; beans, 12 pods; sweet corn, 3 ears husked; onions, 4; or peppers, 3.

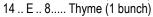
14 .. D .. 3..... Garden Project 3

Box must have 6 of the following: tomatoes, 3; sweet corn, 3 ears husked; onions, 4; peppers, 3; beets, 4 roots; lettuce, head or leaf, 1; squash, 1; or cucumbers, pickling, 4 or slicing, 3.

CLASS E — HERBS

- 14 .. E .. 1..... Parsley (1 bunch)
- 14 .. E .. 2..... Basil (2 stalks)
- 14 .. E .. 3..... Cilantro (1 bunch)
- 14 .. E .. 4 Dill (2 heads)
- 14 .. E .. 5 Mint, any variety (1 bunch
- 14 .. E .. 6..... Oregano (1 bunch)





- 14 .. E .. 9..... Rosemary (2 sprigs)
- 14 .. E .. 10... Marjoram sweet (1 bunch)
- 14 .. E .. 11 ... Sage (1 bunch)
- 14 .. E .. 12 ... Fennel (1 bunch)
- 14...E...13... Any other herb not listed (1 bunch)

CLASS F - PLUMS AND FRUITS

- 14 .. F .. 1..... Plums (5)
- 14 .. F .. 2..... Grapes (1 bunch)
- 14 .. F .. 3..... Strawberries (pint box)
- 14...F...4.....Raspberries (pint box)
- 14 ... F ... 5..... Blackberries (pint box)
- 14 .. F .. 6..... Any other fruit not listed

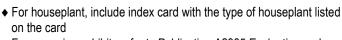
CLASS G — SOIL SCIENCES DISPLAYS

- 14..G..1.... Collection of 10 vegetable seeds, identified
- 14...G..2..... Collection of 5 weeds with identification (may be actual weeds, drawings or photos
- 14 .. G.. 3..... Drawing display of seed to plant to table or market
- 14...G..4..... Garden journal
- 14 .. G.. 5..... Homemade Scarecrow
- 14...G.. 6..... Make a vegetable critter
- 14...G...7..... Vegetable print display
- 14...G.. 8..... Window herb garden

14 .. G.. 9 Any other soil sciences display not listed

DEPARTMENT 15: FLOWERS & HOUSE PLANTS

- ◆ All containers/pots/vases are brought at the owner's risk and should be identified with the owner's name on the bottom.
- ♦ All flowers entered must be grown by the exhibitor, except for wildflowers
- Bouquets/Arrangements may not contain state protected, endangered species, noxious weeds or invasive species
- ◆ For any other variety categories, variety must be identified



- For preparing exhibits refer to Publication A2935 Evaluating and Judging Flowers and Indoor Plants found online at https:// learningstore.uwex.edu/Assets/pdfs/A2935.pdf
- No artificial flowers allowed
- Plants must be clean and free of insects, disease or injury
- Posters should be size appropriate for display with maximum size of 14"x22"
- Potted plants should have appropriate drain dishes under the pot
- Premiums for Flowers & House Plants: 1st: \$2.50; 2nd: \$2.25; 3rd: \$2.00; 4th: \$1.75
- Premiums for Bouquets & Arrangements: 1st: \$3.00; 2nd: \$2.75; 3rd: \$2.50; 4th: \$2.25

CLASS A - FLOWERS

- 15 ... A ... 1 Aster (6 blooms)
- 15 ... A ... 2 Bachelor buttons (6 blooms) 15...A...3.....Calendula (8 blooms) 15 ... A ... 4 Carnations (4 blooms) 15 ... A ... 5 Chrysanthemums (6 blooms) 15...A...6Coreopsis (6 blooms) 15...A...7Cosmos (6 stems) 15...A...8.....Dahlia (1 specimen) 15 ... A ... 9 Daisies (6 blooms) 15 ... A ... 10 ... Delphiniums (3 stems) 15...A...11...Gladiolus (1 stem) 15 ... A ... 12 ... Larkspur (3 stems) 15 ... A ... 13 ... Lilies, Asiatic (3 blooms) 15 ... A ... 14 ... Mallow (3 stems) 15...A...15...Marigolds (4 blooms) 15 ... A ... 16 ... Marigolds, dwarf (6 blooms) 15...A...17 ...Nasturtiums (6 blooms) 15 ... A ... 18 ... Pansies (6 blooms) 15...A...19...Petunia, single (6 blooms) 15 ... A ... 20 ... Petunia, double (4 blooms) 15...A...21 ...Phlox, annual (2 stems) 15 ... A ... 22 ... Phlox, perennial (2 stems) 15 ... A ... 23 ... Pinks (dianthus) (6 blooms) 15...A...24 ...Rose (1 bloom) 15 ... A ... 25 ... Scabiosa (6 blooms) 15...A...26...Snapdragons (3 stems) 15...A...27 ...Sunflowers (3 blooms) 15...A...28...Zinnias (6 blooms) 15...A...29 ...Any other flower not listed, identified (6 blooms) **CLASS B — BOUQUETS & ARRANGEMENTS** 15...B...1Arrangement of flowers in a mug 15...B...2.....Arrangement of fresh materials, no flowers 15...B...3.....Christmas Decoration 15...B...4Cut flower arrangement 15...B...5....Dried arrangement 15...B...6Fourth of July Arrangement 15...B...7.....Fresh Wildflower Bouquet (use at least 3 types flowers) 15...B...8.....Holiday Flower Arrangement 15...B...9.....Miniature floral arrangement, not to exceed 3.5" 15...B...10...One color arrangement, flowers and container same color 15...B...11 ...Any other bouquet/arrangement not listed above CLASS C - HOUSE PLANTS 15...C...1Cactus 15 ... C ... 2 Deck Planter - Flowering



- 15...C...5Flowering House Plant 15...C...6Hanging Basket with at least three varieties, id.
- 15...C...7Plant from bulb
- 15...C...8Plant from cutting
- 15...C...9Plant from seed







- 15 .. C .. 10 ... Succulent
- 15 .. C .. 11 ... Terrarium/Herbarium
- 15 .. C .. 12 ... Any other house plant not listed above, identified

CLASS D — DISPLAY ON FLOWERS AND HOUSEPLANTS

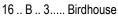
- 15 .. D .. 1 Poster on care of flowers
- 15 .. D .. 2 Poster on care of houseplants
- $15 \mathrel{.\,.} D \mathrel{.\,.} 3 \mathrel{.\,..}$ Any other display or poster on flowers and houseplants not listed above

DEPARTMENT 16: NATURAL RESOURCE SCIENCES

- A collection may be comprised of specimens, photographs, pictures, or drawings.
- Posters should be size appropriate for display with maximum size of 14"x22"
- School projects are accepted
- Where quantities are mentioned, the first number is the amount required for exhibitor ages 7-8, the second number is the quantity required for an older child.
- Premiums for Natural Resource Sciences:
 - 1st: \$2.50; 2nd: \$2.25; 3rd: \$2.00; 4th: \$1.75

CLASS B — BIRDS

- 16 .. B .. 1 Bird ID-Display 10/20 photos identified
- 16...B...2.....Bird Observation Chart



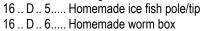
- 16 .. B .. 4 It's a Bird-poster, label parts
- 16 B.. 5..... Nest observation Chart
- 16...B...6..... Nest photography 4 or more photos of bird nests, identify type, place located and date found
- 16 .. B .. 7..... Picture story a series of 4 photographs related to birds with captions
- 16 ... B ... 8..... Any other bird related poster/display not listed above

CLASS C — CAMPING & BACKPACKING

- 16 .. C .. 1..... Picture story a series of 4 photographs related to camping with captions
- 16 .. C .. 2 Poster or display on fire building fire safety types
- 16 .. C .. 3 Exhibit of one-day camping menu
- 16...C..4..... Kit with essentials for surviving in an emergency, with checklist
- 16 .. C .. 5 Homemade sleeping bag or tent
- 16...C... Picture story a series of 4 photographs related to backpacking with captions
- 16 .. C .. 7 Any other camping poster or display not listed above
- 16 .. C .. 8 Any other backpacking poster/display not listed

CLASS D — FISH

- 16 .. D .. 1 3 lures-tied by exhibitor
- 16 .. D .. 2..... Bait or lure-poster/display
- 16 .. D .. 3 Fish ID-display 10/20 photos identified
- 16...D...4..... Fishing Journal/Chart
- d



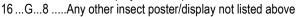
- 16 .. D .. 7 It's a Fish-poster, label parts
- 16 .. D .. 8 Outdoor safety tips-poster/display
- 16 .. D .. 9..... Picture story a series of 4 photographs related to fish with captions
- 16 .. D .. 10 ... Poster identify parts of a fishing reel
- 16 D.. 11... Poster on at least 4 types of insects hat fish like
- 16 .. D .. 12... Poster or display of at least 5 types of fish found in Northeast Wisconsin
- 16...D...13....Tackle box picture with inventory checklist
- 16 .. D .. 14 ... Any other fish related poster/display not listed above

CLASS F — GEOLOGY

- 16 F..1.... Exhibit of a rock collection, labeled
- 16 .. F .. 2..... Exhibit on geological event, such as glaciers, earthquakes or volcanoes
- 16 ... F ... 3..... Picture story a series of 4 photographs of geology w/captions
- 16 .. F .. 4 Any other geology poster or display not listed above

CLASS G — INSECTS

- 16 ... G... 1 Collection of insects ,10/20 identified
- 16...G...2Display, 10/20 pictures, identified
- 16...G...3Homemade collecting box
- 16...G...4Homemade collecting net
- 16...G...5Insect-poster, label parts
- 16 ... G... 6 Picture story a series of 4 photographs of in
- 16...G...7Poster/display metamorphosis



CLASS H — MAPLE SYRUP

- 16 ... H...1 Pint of maple syrup, 1
- 16 ...H...2Poster or display that explains the equipment used for making maple syrup
- 16 ... H ... 3 Poster or display with pictures that explains the various steps in making maple syrup
- 16 ...H...4Any other maple syrup product/display not listed above, identified

CLASS I - RECYCLING

- 16...11Creative exhibit showing a new product (with a new use) invented from an old product
 16...12Display showing stages compost material, identified
- 16 ... I3Homemade aluminum can crusher
- 1614Homemade newspaper crate
- 16 ... I5Homemade reusable bag
- 1616Item made of recycled material
- 16 ... 7 Photo exhibit involved w/recycle
- 16 ... I8Picture story a series of 4 photographs of recycling with captions
- 16 ... I9Poster of 4 compost systems, identified
- 16 ... I 10 ... Poster of 5 recyclable & non recyclable materials, id
- 16 ... I 11 ... Poster or display on benefits of recycling
- 16 ... I 12 ... Turning trash to cash display
- 16 ... I 13 ... Written radio script or commercial on recycling
- 16 ... I 14 ... Any other recycling poster or display not listed above

CLASS K - TREES & SHRUBS

- 16 ...K ...1Collect. 10/20 leaf/needle, identified
- 16 ...K ...2Collect. 10/20 tree seeds, identified
- 16 ... K ... 3 Collect. 10/20 wood sample, identified
- 16 ... K ... 4 Collection of 10/20 leaf prints, identified
- 16 ...K ...5Picture story a series of 4 photographs trees & shrubs with captions
- 16...K...6.....Poster/display of at least 5 types of trees found in Florence County
- 16...K...7Poster/display showing a forest harvesting method
- 16 ...K...8Poster/display tracing the life of a tree from seed to finished product
- 16...K...9Tree/shrub-poster, label parts
- $16 \dots K \dots 10 \dots Any$ other tree/shrub related display not listed above

CLASS L — WEATHER

- 16 ...L ...1Exhibit on how weather affects people
- 16 ...L ...2Exhibit on winter travel safety
- 16 ...L ...3First aid kit for winter outing, with checklist

16 ... M ..3 Poster Identifying wildlife and their foods

- 16 ...L ...4Pictures of cloud formations, 4 photos
- 16 ... L ... 5 Poster contrasting different forms of winter travel
- 16 ... L ... 6 Poster on how weather affects us
- $16 \, ... L \, ... 7 \, Any other weather poster or display not listed above$

16 ... M .. 2 Exhibit of wildlife in Florence County, identify and include

16 ... M ...4 Poster of 10 wildlife tracks, labeled (tracks can be pic-

16 ... M ... 5 Poster/display showing 6 game animals found in WI

16 ... M ... 6 Any other wildlife poster or display not listed above

CLASS M — WILDLIFE 16...M ..1Exhibit of camouflage examples in nature

date seen and location

tures, stamps, drawings, etc.)

DEPARTMENT 18: CULTURAL ARTS

- Artwork may be hung up for display using tape
- ◆ Artwork on paper may be matted/mounted to paper/poster board
- Posters should be size appropriate for display with maximum size of 14"x22"
- School Projects are accepted
- Premiums for Cultural Arts:
 - 1st: \$2.50; 2nd: \$2.25; 3rd: \$2.00; 4th: \$1.75

CLASS A — CLAY & CERAMICS

- 18.. A.. 1..... Dry brushed piece
- $18 \mathrel{.\,.} A \mathrel{.\,.} 2 \mathrel{.\,.} . .$ Glazed ceramic piece
- 18 .. A .. 3..... Glazed clay piece
- 18...A...4..... Hand built clay pot
- 18...A...5..... Hand built clay sculpture
- 18...A... 6..... Pour and paint item, container
- 18 .. A .. 7 Pour and paint item, figure
- 18...A...8..... Pour and paint item, other
- 18 .. A .. 9 Pre-molded glaze ware piece
- $18 \mathrel{.\,.} A \mathrel{.\,.} 10 \mathrel{.\,.} Stained ceramic piece$
- 18 .. A .. 11 ... Thrown piece
- 18 .. A .. 12 ... Any other clay or ceramic project not listed

CLASS B — DRAWING & PAINTING

- 18 .. B .. 1 Acrylic, scene
- 18...B...2..... Acrylic, still object
- 18 .. B .. 3 Acrylic, whimsical
- 18 .. B .. 4 Acrylic, any other not listed
- 18...B...5..... Charcoal, scene
- 18 .. B .. 6..... Charcoal, still object
- 18 .. B .. 7 Charcoal, whimsical
- $18 \mathrel{.\,.} B \mathrel{.\,.} 8 \mathrel{.\,.} \ldots$ Charcoal, any other not listed
- 18 .. B .. 9 Colored pencil, scene
- 18 .. B .. 10 ... Colored pencil, still object
- 18 .. B .. 11 ... Colored pencil, whimsical
- 18 .. B .. 12 ... Colored pencil, any other not listed
- 18 .. B .. 13 ... Crayon, scene
- 18 .. B .. 14 ... Crayon, still object
- 18 .. B .. 15 ... Crayon, whimsical
- 18 .. B .. 16 ... Crayon, any other not listed
- 18 .. B .. 17 ... Engraving/Scratch Art, scene
- 18 .. B .. 18 ... Engraving/Scratch Art, still object
- 18...B...19.... Engraving/Scratch Art, whimsical
- 18 .. B .. 20 ... Engraving/Scratch Art, any other not listed
- 18 .. B .. 21 ... Felt tip, scene
- 18 .. B .. 22 ... Felt tip, still object
- 18...B...23....Felt tip, whimsical
- 18 .. B .. 24 ... Felt tip, any other not listed
- 18 .. B .. 25 ... Oil, scene
- 18 .. B .. 26 ... Oil, still object
- 18 .. B .. 27 ... Oil, whimsical
- 18 .. B .. 28 ... Oil, any other not listed
- 18...B...29....Paint by number, scene
- 18...B...30....Paint by number, still object
- 18...B...31... Paint by number, whimsical 18...B...32... Paint by number, any other
- 18...B...33... Pastel, scene
- 18...B...34... Pastel, still object
- 18...B...35....Pastel, whimsical
- 18...B...36....Pastel, any other
- 18...B...37... Pencil sketch, scene
- 18...B...38... Pencil sketch, still object
- 18...B...39....Pencil sketch, whimsical
- 18 .. B .. 40 ... Pencil sketch, any other not listed
- 18 .. B .. 41 ... Pencil shading, scene
- 18 .. B .. 42 ... Pencil shading, still object
- 18 .. B .. 43 ... Pencil shading, whimsical
- 18 .. B .. 44 ... Pencil shading, any other not listed





- 18...B...45...Pen & ink sketch, scene
- 18...B...46 ...Pen & ink sketch, still object
- 18 ... B ... 47 ... Pen & ink sketch, whimsical
- 18...B...48...Pen & ink sketch, any other not listed
- 18...B...49...Tempura, scene
- 18...B...50...Tempura, still object
- 18...B...51...Tempura, whimsical
- 18 ... B ... 52 ... Tempura, any other not listed
- 18...B...53...Watercolor, scene
- 18...B...54 ...Watercolor, still object
- 18 ... B ... 55 ... Watercolor, whimsical
- 18 ... B ... 56 ... Watercolor, any other not listed
- 18...B...57 ...Watercolor pencil, scene
- 18...B...58...Watercolor pencil, still object
- 18....B....59....Watercolor pencil, whimsical
- 18...B...60 ...Watercolor pencil, any other not listed
- 18...B...61 ...Any other artwork not listed

CLASS C - FIBER ART

- 18...C...1Basketry or braiding
- 18...C...2Counted cross-stitch
- 18...C...3.....Embroidery
- 18 ... C ... 4 Latch hook
- 18 ... C ... 5 Macramé
- 18...C...6Needle point
- 18...C...7Stamped cross stitch
- 18 ...C ...8Weaving
- 18...C...9.....Yarn Craft
- 18...C...10 ...Any other fiber art not listed above

CLASS D — LEATHERWORK

- 18...D...1Article for home use
- 18...D...2Article of apparel/accessory
- 18...D...3Any other leatherwork not listed above

18 ...F ...8Any other textile article not listed CLASS G — WOOD, PAPER, & NATURAL MATERIAL

18...G...3Card Making-Any other, 2 cards

18...G...4Card Making-Birthday, 2 cards

18...G...5Card Making-Christmas, 2 cards

18...G...6Card Making-Thank You, 2 cards

18...G...7Collage with paper or wood

18...G...10 ...Creative woodworking project

18...G...13...Origami, any other not listed

18...G...23 ...Rubber stamping, bookmark

18...G...24 ...Rubber stamping, card

CLASS F — TEXTILES

18 ... F ... 3 Batik work

18...F...4Liquid embroidery

18 ... F ... 5 Quilted article

18...F...6.....Silk-screening

18 ... F ... 7 Tie dying

18...G...1Block print

18...G...2.....Calligraphy

18...G...8Corn husk craft

18...G...9Creative lettering

18...G...11 ...Decoupage article

18...G...14 ...Origami, container

18...G...17 ...Paper-making project

18...G...19 ... Pressed flower craft

18...G...15...Origami, flower

18...G...18...Pine cone craft

18...G...20 ...Quilling art

18...G...21 ...Rock craft

18...G...22 ...Rock painting

18...G...16...Paper Mache

18...G...12...Origami, animal

18 ... F ... 1 Article of appliqué 18 ... F ... 2 Article of screen printing

- 18...G.. 25... Stencil painting
- 18...G...26....Vegetable print
- 18...G.. 27... Any other wood/paper/natural material craft not listed
- CLASS H MISCELLANEOUS
- 18...H...1..... Arrangement of silk flowers
- 18 .. H .. 2 Beadwork item
- 18...H...3..... Christmas craft
- 18...H...4..... Christmas ornament
- 18...H...5..... Creative candle project
- 18...H...6..... Creative egg project
- 18 .. H .. 7 Glass etching
- 18...H...8..... Handicraft of glass
- 18 .. H .. 9 Handicraft of metal or wire
- 18...H...10.... Handicraft of natural material
- 18...H...11... Item made with duct tape
- 18 .. H .. 12 ... Jewelry Making, beaded bracelet
- 18 .. H .. 13 ... Jewelry Making, beaded necklace
- 18...H...14... Jewelry Making, cast construction
- 18 .. H .. 15 ... Mosaic
- 18...H...16....Plaster craft
- 18 .. H .. 17 ... Plastic canvas item, decorative
- 18...H...18....Plastic canvas item, useful
- 18...H...19....Rainbow Loom, accessory
- 18...H.. 20... Rainbow Loom, jewelry
- 18...H...21... Rainbow Loom, person/animal
- 18 .. H .. 22 ... Rainbow Loom, any other not listed
- 18 .. H .. 23 ... Sand Art
- 18...H...24....Sand candle
- 18 .. H .. 25 ... Sun catcher
- 18 .. H .. 26 ... Any other craft not listed above
- 18 .. H .. 27 ... An article made in school

DEPARTMENT 20: PHOTOGRAPHY

- Definition of a portrait is a fine photograph of a person's face or the person's entire figure
- Definition of a still life photo is a collection of objects "not living" arranged by the photographer
- Exhibitors can only enter in their experience group and only one exhibit per lot.
- Exhibits with more than one photo must have the pictures mounted together for one exhibit & for display purposes
- Photo print quality may affect the placing of the ribbon
- ◆ Photo sets may be cropped no smaller than 3"x3" and no larger than 4"x6"-unless otherwise stated
- Photos may be black/white or color, except where specified
- Photos may only be entered once. The same photo cannot be used in a collection and an enlargement.
- Photos should not include, decorations, captions or titles when mounted-unless otherwise stated
- Pictures may be taken with a film camera or digital camera
- Posters should be size appropriate for display with maximum size of 14"x22"
- Premiums for Beginning Photographer:
 - 1st: \$2.00; 2nd: \$1.75; 3rd: \$1.50; 4th: \$1.25
- Premiums for Intermediate Photographer:
 - 1st: \$2.50; 2nd: \$2.25; 3rd: \$2.00; 4th: \$1.75
- Premiums for Advanced Photographer:
 - 1st: \$3.00; 2nd: \$2.75; 3rd: \$2.50; 4th: \$2.25

CLASS A — BEGINNING PHOTOGRAPHY (1-2 YEARS EXP)

- 20 .. A .. 1 Best photo, 5x7 or larger
- 20 .. A .. 2..... Florence County Fair, 3 photos
- 20 .. A .. 3 My favorite photo
- 20...A...4..... Photo Story, 3 photos with captions
- 20 .. A .. 5..... Photos of animals, 3 photos
- 20.. A.. 6..... Photos of one inanimate object: example one overall

- shot and 2 close up with a tractor, building, car, etc. 20 ... A ... 7 Photos of one person, 3 photos 20 ... A ... 8 Photos on different subjects, 4 photos 20 ... A ... 9 Photos on same subject, 5 photos 20 ... A ... 10 ... Sequence of 3 "how to do it" photos, with captions CLASS B — INTERMEDIATE PHOTOGRAPY (3-4 YEARS EXP) 20 ... B ... 1 Best photo, 5x7 20 ... B ... 2 Best photo, 8x10 mounted 20 ... B ... 3 Florence County Fair, 5 photos 20...B...4My favorite photo 20 ... B ... 5 Photo Story, 5 photos with captions 20...B...6Photos of animals, 5 photos 20 ... B ... 7 Photos of one inanimate object: example one overall shot and 2 close up with a tractor, building, car, etc. 20 ... B ... 8 Photos of one person, 5 photos 20 ... B ... 9 Photos of people, 5 photos 20...B...10 ...Photos of scene, 5 photos 20...B...11 ...Photos on different subjects, 5 photos 20 ... B ... 12 ... Photos on same subject, 5 photos 20 ... B ... 13 ... Photos that show action, 4 photos 20 ... B ... 14 ... Sequence of 4 "how to do it" 20...B...15...Studio-type photos portraits or products, 5 photos CLASS C — ADVANCED PHOTOGRAPHY (5+ YEARS EXP) 20...C...1Best photo, 5x7 20 ... C ... 2 Best photo, 8x10 mounted 20...C...3Florence County Fair, 5 photos 20 ... C ... 4 My favorite photo 20 ... C ... 5 Photo Story, 6 photos with captions 20 ... C ... 6 Photos of animals, 5 photos 20 ... C ... 7 Photos of one inanimate object: example one overall shot and 2 close up with a tractor, building, car, etc. 20...C...8Photos of one person, 5 photos 20...C...9Photos of people, 5 photos
 - 20...C...10 ...Photos of scene, 5 photos
 - 20 ... C ... 11 ... Photos on different subjects, 5 photos
 - 20...C...12...Photos on same subject, 5 photos
 - 20...C...13 ...Photos that show action, 6 photos
 - 20 ... C ... 14 ... Sequence of 4 "how to do it"
 - 20 ... C ... 15 ... Studio-type photos portraits or products, 5 photos
 - 20...C...16 ...Photos of still life, 6 photos
 - 20 ... C ... 17 ... Photos of fashion, 4 photos
 - 20 ... C ... 18 ... Photos of food, 4 photos
 - 20...C...19...Journalist/Newspaper photos, 4 photos
 - 20...C...20 ...Photos of landscapes/seascapes/farmscapes/etc., 5 photos

CLASS D - PHOTO ENLARGEMENTS (OPEN TO BEGINNING, **INTERMEDIATE & ADVANCED PHOTOGRAPHERS)**

- 20...D...1Abstract photo
- 20 ... D ... 2 Animal photo
- 20 ... D ... 3 Christmas photo
- 20 ... D ... 4 Florence County Fair photo
- 20 ... D ... 5 Landscape
- 20...D...6People photo
- 20 ... D ... 7 Photo taken at night
- 20...D...8Plant or flower photo
- 20...D...9Sports action photo
- 20 ... D... 10 ... Any other photo not listed

CLASS E — PHOTOGRAPHY PROJECTS (OPEN TO BEGINNING, **INTERMEDIATE & ADVANCED PHOTOGRAPHERS)**

- 20...E...1Poster or display on the history photography
- 20 ... E ... 2 Poster showing digital photo before & after computer enhancement w/description of what was done
- 20 ... E ... 3 Scrapbook, single page (8"x8")
- 20 ... E ... 4 Scrapbook, single page (12"x12")
- 20 ... E ... 5 Scrapbook, album (8"x8")
- 20 ... E ... 6 Scrapbook, album (12"x12")







- 20...E...7..... Digital Scrapbook Album (5"x7" and smaller)
- 20.. E. 8..... Digital Scrapbook Album (larger than 5"x7")
- 20.. E.. 9..... Poster on how to crop a photo
- 20.. E. 10... Any other photography project not listed
- 20 E. 11... Any other scrapbook item not listed

DEPARTMENT 21: COMPUTERS

- ♦ All posters shall be a maximum of 11"x14"
- ◆ All printed materials should be submitted in a report binder or a page protector
- Premiums for computer information exhibits: 1st place: \$2.00; 2nd place: \$1.75; 3rd place: \$1.50; 4th place: \$1.25
- Premiums for items created using computer software: 1st place: \$2.50; 2nd place: \$2.25; 3rd place: \$2.00; 4th place: \$1.75 **CLASS A — INFORMATION**
- 21 .. A .. 1 Poster create a timeline on "The History of the Internet"
- 21.. A.. 2..... Poster of computer terms
- 21.. A.. 3..... Poster on three software programs showing how and why to use it
- 21 .. A .. 4 Poster or display, label basic elements of a window screen
- 21.. A. 5..... Poster or display, label exterior parts of computer
- 21.. A.. 6..... Poster or display, label interior parts of computer
- 21.. A.. 7..... Any other item created using computer software not listed

CLASS B — CREATED USING COMPUTER SOFTWARE

- 21...B...1..... Create a birthday card
- 21...B...2..... Create a greeting card
- 21 .. B .. 3..... Create a letter
- 21...B...4..... Create a photo collage
- 21...B...5..... Create a t-shirt design using graphics and text, printed on regular paper
- 21...B...6..... Design and print your own newsletter (at least 2 pages)
- 21...B...7..... Make and print your own drawing on a computer
- 21...B...8.....Any other item created using computer software not listed

DEPARTMENT 22: WOODWORKING

- Articles may be varnished, shellacked, stained, oiled, sealed or painted according to its intended use. Quality of the finish will be judged as part of the workmanship
- Exhibitors can only enter in their experience group and only one exhibit per lot.
- School projects are accepted
- Premiums for Beginning Woodworker:
- 1st place: \$2.00; 2nd place: \$1.75; 3rd place: \$1.50; 4th place: \$1.25 Premiums for Intermediate Woodworker:
- 1st place: \$2.50; 2nd place: \$2.25; 3rd place: \$2.00; 4th place: \$1.75 Premiums for Advanced Woodworker:

1st place: \$3.00; 2nd place: \$2.75; 3rd place: \$2.50; 4th place: \$2.25

CLASS A — BEGINNING WOODWORKER (1-2 YEARS EXPERIENCE)

- 22 A 1 Bird House 22 A 2 Bird House from kit 22 A 3..... Item for use as storage 22 A 4 Item for use in the kitchen 22 A 5 Item for use in the living room 22 A 6 Any other Item for use in the home 22 A 7 Item for use in workshop 22 A 8 Item for use out-of-doors 22 A 9 Toy or homemade game 22 A 10 Any other item not listed, identified CLASS B — INTERMEDIATE WOODWORKER (3-4 YEARS EXPERIENCE) 22 B 1 Bird House
 - 22 B 2 Bird House from kit
 - 22 B 3 Item for use as storage
 - 22 B 4 Item for use in the kitchen
 - 22 B 5...... Item for use in the living room

- 22B 6...... Any other Item for use in the home 22B 7...... Item for use in workshop 22B 8...... Item for use out-of-doors 22B 9...... Toy or homemade game 22B 10 Any other item not listed, identified CLASS C — ADVANCED WOODWORKER (5+ YEARS EXPERIENCE) 22C 1...... Article of creative design 22C 2...... Bird House 22C 3...... Bird House from kit 22C 4...... Furniture or cabinet 22 5...... Item for use as storage 22 6...... Item for use in the kitchen 22 C 7...... Item for use in the living room 22 C 8...... Any other Item for use in the home 22C 9...... Item for use in workshop 22C..... 10..... Item for use out-of-doors 22C..... 11 Lathe turned item 22C 12 Repaired or refinished furniture 22C 13..... Toy or homemade game 22C 14 Wood carved item

DEPARTMENT 25: FOODS AND NUTRITION

 All bakery items shall be "from scratch," not from a mix, nor from machines.

22C 15 Any other item not listed, identified

- No items that require refrigeration will be permitted.
- No recipe may include a mix unless otherwise noted
- Nuts and raisins are allowed, but the entry must clearly state that they are in the recipe
- Please be aware that judging is based on more than taste testing. Food Standards, such as appearance and texture, may be used for judging as well
- Posters should be size appropriate for display with maximum size of 14"x22"
- Premiums for Beginning Baker: 1st: \$2.00; 2nd: \$1.75; 3rd: \$1.50; 4th: \$1.25
- Premiums for Intermediate Baker & Educational/Informational Projects: 1st: \$2.50; 2nd: \$2.25; 3rd: \$2.00; 4th: \$1.75
- ◆ Premiums for Advanced Baker, Food Preservation & Decorated Bakery: 1st: \$3.00; 2nd: \$2.75; 3rd: \$2.50; 4th: \$2.25

CLASS A — BEGINNING BAKER (1-2 YEARS BAKING EXPERIENCE)

- 25 ... A ... 1 Bar cookies (4)
- 25 ... A ... 2 Chocolate brownies, no frosting
- 25 ... A ... 3 Drop cookies (4)
- 25...A...4Fruit snack (3-5 arranged)
- 25...A...5.....Muffins (4)
- 25 ... A ... 6 My favorite recipe
- 25...A...7.....No bake cookies (4)
- 25 ... A ... 8 Quick bread
- 25 ... A ... 9 Quick bread coffee cake
- 25 ... A ... 10 ... Vegetable snack (3-5 types)
- 25 ... A ... 11 ... Any other food not listed, identified

CLASS B — INTERMEDIATE BAKER (3-4 YEARS BAKING EXPERIENCE)

- 25 ... B ... 1 Bar cookies (4)
- 25 ... B ... 2 Cake, not frosted
- 25 ... B ... 3 Chocolate brownies, no frosting
- 25...B...4Decorated cupcakes (3)
- 25...B...5....Drop biscuits (4)
- 25...B...6.....Drop cookies (4)
- 25...B...7.....Homemade snack
- 25...B...8....Low fat dessert
- 25 ... B ... 9 Menu 1 day, food pyramid rule
- 25 ... B ... 10 ... Muffins (4)
- 25 ... B ... 11 ... My favorite recipe





- 25 .. B .. 12 ... No bake cookies (4)
- 25 .. B .. 13 ... Quick bread
- 25 .. B .. 14 ... Rolled sugar cookies, not decorated
- 25 .. B .. 15 ... White bread (not machine made)
- 25...B...16... Any other food not listed, identified

CLASS C — ADVANCED BAKER (5+ YEARS BAKING EXPERIENCE)

- 25 .. C .. 1 Angel or sponge cake, 1/4
- 25...C...2..... Banana Bread
- 25 .. C .. 3 Bar cookies (4)
- 25...C..4..... Chocolate brownies, no frosting
- $25 \mathrel{.\,.} C \mathrel{.\,.} 5 \mathrel{.\,.} \ldots$ Cinnamon rolls (4)
- 25 .. C .. 6..... Decorated cake
- 25...C...7..... Drop cookies (4)
- 25...C..8..... Fruit Muffin (4)
- 25 .. C .. 9 Fruit pie
- 25...C...10....My favorite recipe
- 25 .. C .. 11 ... Rolled cookies (4 not frosted)
- 25.. C.. 12... Whole grain bread
- 25...C.. 13... Yeast dinner rolls (4 shaped)
- 25 .. C .. 14 ... Any other food not listed, identified

CLASS D — FOOD PRESERVATION

- This Fair will accept only exhibits that follow the guidelines listed
- All exhibits shall be in a standard clear jar, either pint or quart size, with a standard lid and screw band. Jellies and jams shall be entered in standard jelly glasses with self sealing lid. No freezer jam or jellies.
- ◆ All jars shall be labeled with: name of product, date preserved, method of preservation, type of pack (hot or cold) and processing time.
- Dried/Dehydrated foods should be in standard canning jars. Label with type of food and drying method used.
- Exhibits will be judged on uniformity, color and correct processing procedures
- ♦ Food preservation exhibitors shall use up-to-date home canning procedures.
- ♦ Low acid foods must be processed by pressure canner, example: Low acid vegetables and meats. High acid foods may be processed by hot water bath process, example: fruits, pickles, tomatoes, and jams. Dried foods shall measure 2 cups, exhibited in a jar.
- ♦ NO paraffin!
- Standard canning jars shall be used. Other food jars are not tempered to resist the heat of the canning process.
- 25 .. D .. 1 Any other berries
- 25 .. D .. 2 Apples, quartered or halved
- $25 \mathrel{.\,.} D \mathrel{.\,.} 3 \mathrel{.\,.} M$ Applesauce
- 25 .. D .. 4..... Beans, green, cut
- 25 .. D .. 5 Beans, yellow wax, cut
- 25 .. D .. 6..... Cherries, pitted
- 25 .. D .. 7 Dried fruit (1 pint)
- 25 .. D .. 8..... Dried herb (1 cup)
- 25 .. D .. 9 Dried vegetable (1 pint)
- $25 \mathrel{.\,.} D \mathrel{.\,.} 10 \mathrel{.\,.} Food preservation poster$
- 25 .. D .. 11 ... Fruit leather
- 25 .. D .. 12 ... Greens
- 25 .. D .. 13 ... Jam, any variety
- 25 .. D .. 14... Jelly, any variety
- 25...D...15....Jerky (1 pint) label meat type
- 25...D...16... Pickles, beet
- 25...D.. 17... Pickles, bread and butter
- 25...D.. 18... Pickles, dill
- 25...D.. 19... Pickles, dilly beans
- 25...D...20....Pickles, sweet
- 25...D...21... Raspberries, tame
- 25 .. D .. 22 ... Raspberries, wild
- 25 .. D .. 23 ... Rhubarb
- $25 \mathrel{.\,.} D \mathrel{.\,.} 24 \mathrel{.\,.} Sweet corn, cut off cob$
- 25 .. D .. 25 ... Tomato juice



- 25 ... D... 26 ... Tomatoes, whole or quartered
- 25...D...27 ...Any other food preservation item not listed, identified CLASS E EDUCATIONAL/INFORMATIONAL FOOD PROJECTS

25 ... E ... 1 Collection of 15-20 recipes copied by exhibitor

- 25...E...2.....Create a menu for a single meal used for a special diet (ex. Diabetic, high cholesterol, food allergies, etc.)
- 25 ... E ... 3 Display or poster showing a country and telling of its food customs
- 25...E...4Display or poster on budgeting, shopping and meal planning for 1 week
- 25 ... E ... 5 Display or poster on nutrition
- 25 ... E ... 6 Display or poster on planning a menu for a party
- 25 ... E ... 7 Picture of place setting for luncheon
- 25...E...8.....Poster about fitness & health
- 25 ... E ... 9 Poster about my plate
- 25 ... E ... 10 ... Poster teaching an idea related to food preparation
- 25 ... E ... 11 ... Any other education/informational food project not listed

CLASS F — DECORATED BAKERY

- ♦ All entries must be home baked cake/cookies
- Cake/cookie box mixes are allowed in this class ONLY
- Decorated cakes will not be cut
- Display baked goods on flat surface out of pans
- 25 ... F ... 1 Birthday cake decorated using fondant
- 25 ... F ... 2 Birthday cake decorated using frosting
- 25...F ...3Cookies, graham crackers or cupcakes (3 decorated the same)
- 25...F ...4Cookies, graham crackers or cupcakes (3 differently decorated)
- 25F5Any other cake decorated using frosting
- 25...F...6.....Any other caked decorated using fondant
- 25 ... F ... 7 Any article decorated using gingerbread as the base

DEPARTMENT 28: HOME ENVIRONMENT

- Any article made for hanging must be properly prepared to hang
- Exhibitors can only enter in their experience group and only one exhibit per lot
- Posters should be size appropriate for display with maximum size of 14"x22"
- ♦ Premiums for Beginning Home Environment projects: 1st: \$2.00; 2nd: \$1.75; 3rd: \$1.50; 4th: \$1.25
- ♦ Premiums for Intermediate Home Environment projects: 1st: \$2.50; 2nd: \$2.25; 3rd: \$2.00; 4th: \$1.75
- Premiums for Advanced Home Environment projects: 1st: \$3.00; 2nd: \$2.75; 3rd: \$2.50; 4th: \$2.25

CLASS A — BEGINNING (1-2 YEARS EXP IN PROJECT)

- 28...A...1Birthday, centerpiece
- 28 ... A ... 2 Birthday, table decoration
- 28...A...3.....Birthday, wall hanging
- 28 ... A ... 4 Chair seat cushion
- 28 ... A ... 5 Christmas, centerpiece
- 28 ... A ... 6 Christmas, table decoration
- 28 ... A ... 7 Christmas, wall hanging
- 28 ... A ... 8 Color scheme for room, poster
- 28 ... A ... 9 Covers for small appliance

28 ... A ... 13 ... Decorative pillow from kit 28 ... A ... 14 ... Decorative pillow not from kit

28...A...17 ...Floor plan, with samples

28...A...18...Halloween, centerpiece

28...A...20...Halloween, wall hanging

28 ... A ... 21 ... Message/Bulletin Board

28...A...19...Halloween, table decoration

28...A...22...Other holiday (identified), centerpiece 28...A...23...Other holiday (identified), table decoration

28 ... A ... 10 ... Creative accessory for any room

28 ... A ... 15 ... Floor pillow, less than 22" wide

28...A...11...Creative container for plant 28...A...12...Creative wall hanging

28 ... A ... 16 ... Floor plan

- 28 .. A .. 24 ... Other holiday (identified), wall hanging 28 .. A .. 25 ... Placemats, 4 28.. A.. 26... Simple curtains 28 .. A .. 27 ... Storage unit, original design 28 .. A .. 28 ... Table runner 28 .. A .. 29 ... Tied fleece blanket, from kit 28 .. A .. 30 ... Tied fleece blanket, not from kit 28 .. A .. 31 ... Useful decoration for any room 28 .. A .. 32 ... Wreath or swag 28.. A.. 33... Any other home environment item not listed CLASS B - INTERMEDIATE (3-4 YEARS EXP IN PROJECT) 28. B. 1.... Architecture study, 6-8 buildings 28 .. B .. 2 Birthday, centerpiece 28...B...B...Birthday, table decoration 28...B...4.....Birthday, wall hanging 28...B...5..... Chair seat cushion 28...B...6..... Christmas, centerpiece 28...B...7..... Christmas, table decoration 28...B...8..... Christmas, wall hanging 28...B...9..... Color scheme for room, poster lot 28...B...10... Covers for small appliance 28 .. B .. 11 ... Creative accessory for any room 28...B...12... Creative container for plant 28 .. B .. 13 ... Creative wall hanging 28 .. B .. 14 ... Decorative pillow from kit 28...B...15... Decorative pillow not from kit 28 .. B .. 16 ... Floor pillow less than 22" wide 28 .. B .. 17 ... Floor plan study of home, scale 28...B...18... Floor plan, with samples 28...B...19....Halloween, centerpiece 28...B...20... Halloween, table decoration 28...B...21... Halloween, wall hanging 28...B...22... Message/Bulletin Board 28...B...23... Other holiday (identified), centerpiece 28...B...24... Other holiday (identified), table decoration 28...B...25... Other holiday (identified), wall hanging 28...B...26... Period furniture study, poster 28 .. B .. 27 ... Placemats, 4 28...B...28... Simple curtains 28...B...29.... Storage unit, original design 28 .. B .. 30 ... Table runner 28 .. B .. 31 ... Tied fleece blanket, from kit 28...B...32... Tied fleece blanket, not from kit 28...B...33... Useful decoration for any room 28...B...34... Any other home environment item not listed CLASS C — ADVANCED (5+ YEARS EXP IN PROJECT) 28...C..1..... Architecture study, 6-8 buildings 28...C...2..... Birthday, centerpiece 28...C...Birthday, table decoration 28...C...4..... Birthday, wall hanging 28...C...5..... Chair seat cushion 28...C...6..... Christmas, centerpiece 28...C...7..... Christmas, table decoration 28...C..8..... Christmas, wall hanging 28 .. C .. 9 Color scheme for room, poster 28...C...10....Covers for small appliance 28 .. C .. 11 ... Creative accessory for any room 28...C...12... Creative container for plant 28...C.. 13... Creative wall hanging 28.. C.. 14... Decorative pillow from kit 28.. C.. 15... Decorative pillow not from kit 28 .. C .. 16 ... Floor pillow, less than 22" wide 28...C.. 17... Floor plan study of home, scale 28.. C.. 18... Floor plan, scale, w/samples 28.. C.. 19... Halloween, centerpiece 28 .. C .. 20 ... Halloween, table decoration
 - 28...C...21 ...Halloween, wall hanging
 - 28 ... C ... 22 ... Message/Bulletin Board
 - 28...C...23...Other holiday (identified), centerpiece
 - 28...C...24 ...Other holiday (identified), table decoration
 - 28...C...25...Other holiday (identified), wall hanging
 - 28...C...26 ...Period furniture study, poster
 - 28 ... C ... 27 ... Placemats, 4
 - $28 \ldots C \ldots 28 \ldots Refinished \ furniture \ item$
 - $28 \dots C \dots 29 \dots Reupholstered/reworked item * with "before" photo or description of work$
 - 28...C...30...Simple curtains
 - 28...C...31 ...Storage unit, original design
 - 28 ... C ... 32 ... Table runner
 - 28 ... C ... 33 ... Tied fleece blanket, from kit
 - 28...C...34 ...Tied fleece blanket, not from kit
 - 28...C...35...Useful decoration for any room
 - 28...C...36 ...Any other home environment item not listed

DEPARTMENT 29: FAMILY LIVING

- Exhibitors can only enter in their experience group and only one exhibit per lot
- Posters should be size appropriate for display with maximum size of 14"x22"
- ◆ Premiums for Family Living projects:
 - 1st: \$2.50; 2nd: \$2.25; 3rd: \$2.00; 4th: \$1.75

CLASS A — FAMILY LIVING

- 29...A...1Activity or toy on colors or shapes
- 29 ... A ... 2 Activity or toy on numbers or alphabet
- $29 \ldots A \ldots 3 \ldots ... Exhibit, party for young kids$
- 29....A....Family Celebrations display including invitation, quotes, prayers, etc.
- 29 A...5Family Tree
- 29 ... A ... 6Family Trip, plan including maps, transportation, lodging, activities, etc.
- 29...A...7Game or toy
- 29 ... A ... 8 Growth Chart
- 29...A...9Handmade puppet
- 29 ... A ... 10 ... Picture book
- $29\ldots A\ldots 11\ldots Picture$ showing unsafe conditions for a child and how you dealt with them
- 29...A...12 ...Poster displaying family rules
- 29...A...13....Poster or display of 10 nutritious snacks made at home with recipes
- $29 \dots A \dots 14 \dots Poster \mbox{ or display of evaluation of 3 TV programs for kids}$
- 29 ... A ... 15 ... Poster or display, ways to help a child learn
- 29 ... A ... 16 ... Poster or scrapbook of yourself at different ages-describe how you have changed
- 29 ... A ... 17 ... Poster, 5 types play, identify child age
- 29...A...18 ...Poster, babysitting responses
- 29 ... A ... 19 ... Poster, child care safety
- 29 ... A ... 20 ... Poster, circle of friends
- 29 ... A ... 21 ... Poster, daily routine of child
- $29 \dots A \dots 22 \dots Poster,$ explaining how to use a cell phone to grandparents
- 29...A...23 ...Poster, first aid procedures
- 29...A...24 ...Poster, inside activities for a child
- 29....A....25....Poster, outside activities for a child
- 29...A...26...Scrapbook, Christmas celebrations
- 29...A...27...Scrapbook, family trip
- 29...A...28...Scrapbook, summer vacation
- 29...A...29...Scrapbook, volunteer work w/kids
- 29...A...30 ...Super Sitter Survival Kit
- 29 ... A ... 31 ... Any other child development project not listed above